CMB International Global Markets | Equity Research | Economic Perspectives

China Economy

Inflation is too low as demand remains weak

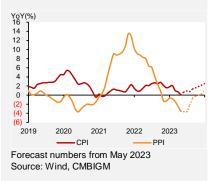
China faced deflation pressure as the CPI growth dropped to 0.1% while the PPI further declined 3.6% YoY in April. China's economic recovery was uneven as service consumption rapidly rebounded while housing sales and durable consumption remained weak. Pork prices continued to decline amid the decapacity cycle, while commodity prices also corrected after the recent turmoil of small & medium banks in the US. Looking forward, the CPI may moderately pick up from May while the PPI growth should gradually rebound in 2H23. We cut our forecast for 2023 CPI and PPI growth rates from 2.2% and -0.5% to 1.4% and -1.6%. The deflation pressure is bad for China's economic recovery as it increases debt burden and encourages saving instead of consumption. The deflation pressure increases the possibility of additional monetary policy easing in future.

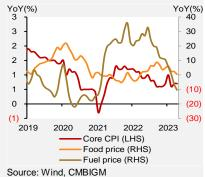
- CPI growth dropped to the lowest since March 2021 as food & energy prices retreated and consumption remained weak. CPI rose merely 0.1% YoY in April after rising 0.7% YoY in March. Core CPI rose 0.7% YoY in April, the same as in March. Food inflation dropped from 2.4% in March to 0.4% in April, while fuel price further declined 10.4% YoY in April after dropping 6.4% YoY in March. As service consumption recovered rapidly, service price picked up 1% YoY in April. Prices of air tickets, hotel accommodation, tourism and transportation rental fees jumped sharply. Meanwhile, education and home service prices respectively rose 1.1% and 1.9%. However, housing rent inflation declined from 0.5% in March to 0.3% in April as employment condition among the youth remained weak. Home appliances, vehicles and telecom equipment remained in deflation condition with weak demand and over capacity as their prices respectively declined 1.2%, 4.0% and 2.3% YoY in April. From the MoM perspective, CPI dropped 0.1% in April after declining 0.3% in March. Food prices dropped 1% MoM while tourism price jumped 4.6% MoM in April. Prices in transportation rentals fees, air tickets and accommodation increased noticeably.
- PPI further declined as capex demand was weak and commodity prices retreated after the recent bank turmoil in US. PPI declined 3.6% YoY in April after dropping 2.5% YoY in March. Domestic capex and durable consumption remained weak, while overseas demand faced downside pressure as the recent bank turmoil in US caused credit supply tightening. PPI in coal mining, oil & gas mining, ferrous metal and non-ferrous metal respectively dropped 9.3%, 16.3%, 13.6% and 8.6% YoY in April after dropping 3.2%, 15.7%, 11% and 8% YoY in March. Meanwhile, prices of general equipment, auto and computer & telecom equipment respectively decreased 0.1%, 1% and 0.7% YoY in April. From the MoM perspective, PPI declined 0.5% in April after staying flat in March. Prices of crude oil & gas, non-ferrous metals and textile apparel rose 0.5%, 0.2% and 0.1% MoM in April. However, prices of coal, petroleum product and paper products declined by 4%, 2.3% and 1.2% MoM in April.
- We cut our forecast for CPI and PPI growth rates for 2023 from 2.2% and -0.5% to 1.4% and -1.6%. The CPI and PPI growth rates were far below our expectations in 1Q23, indicating a slow recovery in housing starts, durable consumption and business capex. Looking forward, the CPI should moderately pick up from May into the next four quarters. The CPI growth is



Bingnan YE, Ph.D (852) 6989 5170 yebingnan@cmbi.com.hk

Kevin Zhang (852) 5336 4682 kevinzhang@cmbi.com.hk







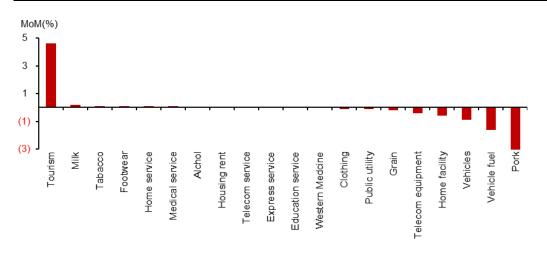
expected to reach 1.4% in 2023 and 2.5% in 2024. The PPI may further decline in next two months before gradually rebounding in 2H23. We expect the PPI to drop 1.6% in 2023 before rising 1.8% in 2024.

Deflation pressure will harm economic recovery, as China should consider additional monetary policy easing ahead. The deflation pressure indicates demand remains weak while supply competition is tough in most sectors. The deflation will increase debt burden and lower households' incentive to consume. The Chinese policymakers should consider additional monetary policy easing to boost the demand growth.

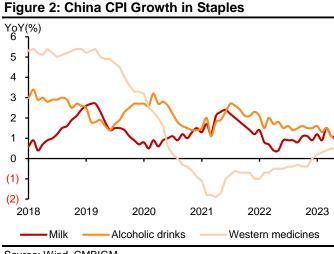
THIS DOCUMENT MAY NOT BE DISTRIBUTED IN THE UNITED STATES, CANADA, THE PEOPLE'S REPUBLIC OF CHINA (THE "PRC") (EXCEPT IN COMPLIANCE WITH THE APPLICABLE LAWS AND REGULATIONS OF PRC) OR JAPAN. THIS DOCUMENT HAS BEEN FURNISHED TO YOU SOLELY FOR YOUR INFORMATION AND MAY NOT BE REPRODUCED OR REDISTRIBUTED TO ANY OTHER PERSON.



Figure 1: MoM Changes of China CPI in April



Source: Wind, CMBIGM estimates



Source: Wind, CMBIGM

Figure 4: China CPI Growth in Services

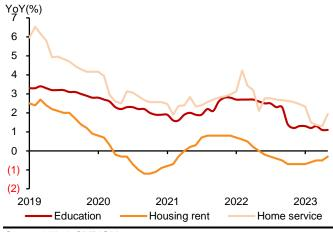
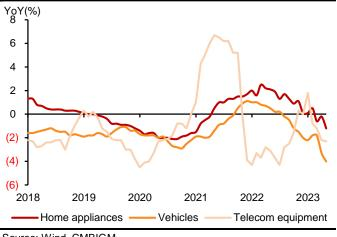
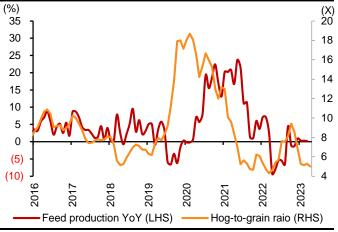


Figure 3: China CPI Growth in Durables



Source: Wind, CMBIGM

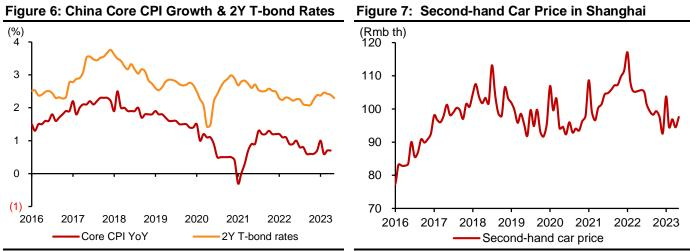
Figure 5: Hog-to-grain Ratio in China




Source: Wind, CMBIGM

Source: Wind, CMBIGM

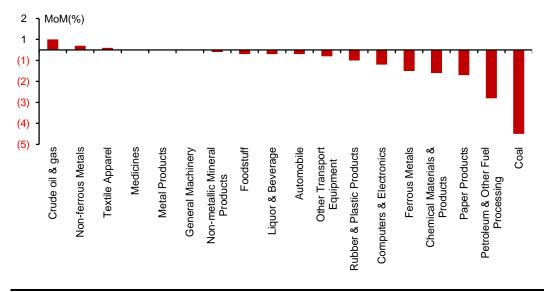




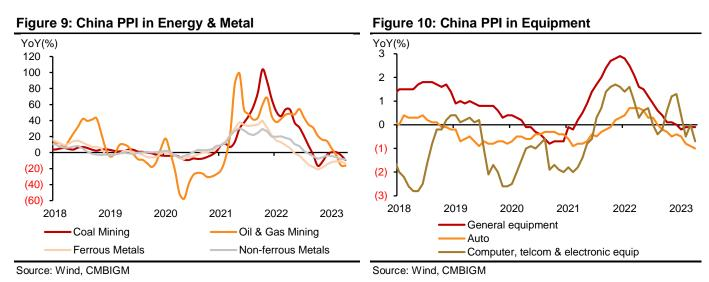
Source: Wind, CMBIGM







Source: Wind, CMBIGM estimates

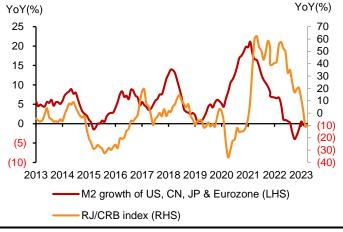


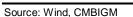


(index)

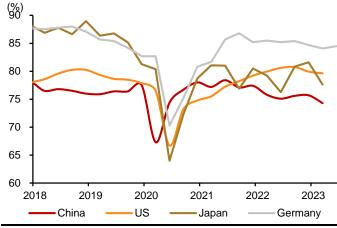
500Ó





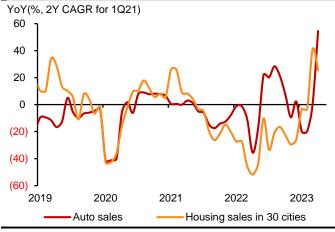






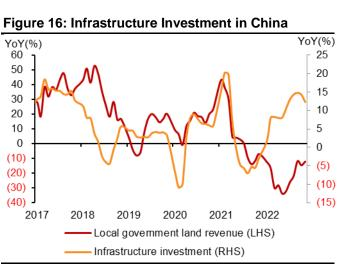
Source: Wind, CMBIGM





Source: Bloomberg, CMBIGM

Source: Bloomberg, CMBIGM



US 10Y break-even inflation (LHS)

Copper to gold price ratio (RHS)

202C



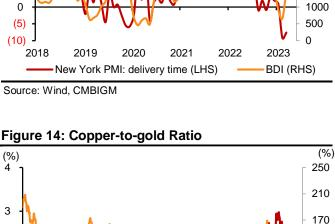


Figure 12: Global Supply Chain Pressure

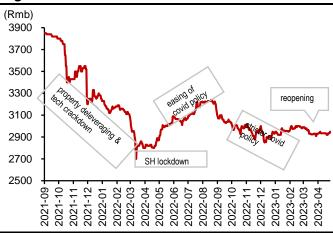
(index) 40 r



Source: Wind, CMBIGM





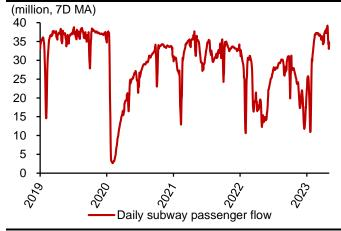




Deformed steel bar

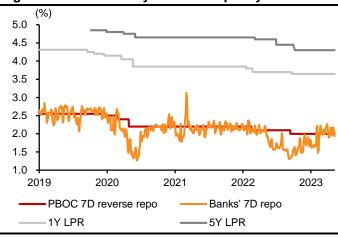


Asphalt plan



Source: Bloomberg, CMBIGM

Source: Wind, CMBIGM







Source: Wind, CMBIGM



Disclosures & Disclaimers

Analyst Certification

The research analyst who is primary responsible for the content of this research report, in whole or in part, certifies that with respect to the securities or issuer that the analyst covered in this report: (1) all of the views expressed accurately reflect his or her personal views about the subject securities or issuer; and (2) no part of his or her compensation was, is, or will be, directly or indirectly, related to the specific views expressed by that analyst in this report.

Besides, the analyst confirms that neither the analyst nor his/her associates (as defined in the code of conduct issued by The Hong Kong Securities and Futures Commission) (1) have dealt in or traded in the stock(s) covered in this research report within 30 calendar days prior to the date of issue of this report; (2) will deal in or trade in the stock(s) covered in this research report 3 business days after the date of issue of this report; (3) serve as an officer of any of the Hong Kong listed companies covered in this report; and (4) have any financial interests in the Hong Kong listed companies covered in this report.

CMBIGM Ratings BUY HOLD SELL NOT RATED	: Stock with potential return of over 15% over next 12 months : Stock with potential return of +15% to -10% over next 12 months : Stock with potential loss of over 10% over next 12 months : Stock is not rated by CMBIGM
OUTPERFORM	: Industry expected to outperform the relevant broad market benchmark over next 12 months
MARKET-PERFORM	: Industry expected to perform in-line with the relevant broad market benchmark over next 12 months
UNDERPERFORM	: Industry expected to underperform the relevant broad market benchmark over next 12 months

CMB International Global Markets Limited

Address: 45/F, Champion Tower, 3 Garden Road, Hong Kong, Tel: (852) 3900 0888 Fax: (852) 3900 0800

CMB International Global Markets Limited ("CMBIGM") is a wholly owned subsidiary of CMB International Capital Corporation Limited (a wholly owned subsidiary of China Merchants Bank)

Important Disclosures

There are risks involved in transacting in any securities. The information contained in this report may not be suitable for the purposes of all investors. CMBIGM does not provide individually tailored investment advice. This report has been prepared without regard to the individual investment objectives, financial position or special requirements. Past performance has no indication of future performance, and actual events may differ materially from that which is contained in the report. The value of, and returns from, any investments are uncertain and are not guaranteed and may fluctuate as a result of their dependence on the performance of underlying assets or other variable market factors. CMBIGM recommends that investors should independently evaluate particular investments and strategies, and encourages investors to consult with a professional financial advisor in order to make their own investment decisions.

This report or any information contained herein, have been prepared by the CMBIGM, solely for the purpose of supplying information to the clients of CMBIGM or its affiliate(s) to whom it is distributed. This report is not and should not be construed as an offer or solicitation to buy or sell any security or any interest in securities or enter into any transaction. Neither CMBIGM nor any of its affiliates, shareholders, agents, consultants, directors, officers or employees shall be liable for any loss, damage or expense whatsoever, whether direct or consequential, incurred in relying on the information contained in this report. Anyone making use of the information contained in this report. Anyone making use of the information contained in this report.

The information and contents contained in this report are based on the analyses and interpretations of information believed to be publicly available and reliable. CMBIGM has exerted every effort in its capacity to ensure, but not to guarantee, their accuracy, completeness, timeliness or correctness. CMBIGM provides the information, advices and forecasts on an "AS IS" basis. The information and contents are subject to change without notice CMBIGM may issue other publications having information and/ or conclusions different from this report. These publications reflect different assumption, point-of-view and analytical methods when compiling. CMBIGM may make investment decisions or take proprietary positions that are inconsistent with the recommendations or views in this report.

CMBIGM may have a position, make markets or act as principal or engage in transactions in securities of companies referred to in this report for itself and/or on behalf of its clients from time to time. Investors should assume that CMBIGM does or seeks to have investment banking or other business relationships with the companies in this report. As a result, recipients should be aware that CMBIGM may have a conflict of interest that could affect the objectivity of this report and CMBIGM will not assume any responsibility in respect thereof. This report is for the use of intended recipients only and this publication, may not be reproduced, reprinted, sold, redistributed or published in whole or in part for any purpose without prior written consent of CMBIGM. Additional information on recommended securities is available upon request.

For recipients of this document in the United Kingdom

This report has been provided only to persons (I)falling within Article 19(5) of the Financial Services and Markets Act 2000 (Financial Promotion) Order 2005 (as amended from time to time)("The Order") or (II) are persons falling within Article 49(2) (a) to (d) ("High Net Worth Companies, Unincorporated Associations, etc.,) of the Order, and may not be provided to any other person without the prior written consent of CMBIGM.

For recipients of this document in the United States

CMBIGM is not a registered broker-dealer in the United States. As a result, CMBIGM is not subject to U.S. rules regarding the preparation of research reports and the independence of research analysts. The research analyst who is primary responsible for the content of this research report is not registered or qualified as a research analyst with the Financial Industry Regulatory Authority ("FINRA"). The analyst is not subject to applicable restrictions under FINRA Rules intended to ensure that the analyst is not affected by potential conflicts of interest that could bear upon the reliability of the research report. This report is intended for distribution in the United States solely to "major US institutional investors", as defined in Rule 15a-6 under the US, Securities Exchange Act of 1934, as amended, and may not be furnished to any other person in the United States. Each major US institutional investor that receives a copy of this report by its acceptance hereof represents and agrees that it shall not distribute or provide this report to any other person. Any U.S. recipient of this report wishing to effect any transaction to buy or sell securities based on the information provided in this report should do so only through a U.S.-registered broker-dealer.

For recipients of this document in Singapore

This report is distributed in Singapore by CMBI (Singapore) Pte. Limited (CMBIGMG) (Company Regn. No. 201731928D), an Exempt Financial Adviser as defined in the Financial Advisers Act (Cap. 110) of Singapore and regulated by the Monetary Authority of Singapore. CMBIGMG may distribute reports produced by its respective foreign entities, affiliates or other foreign research houses pursuant to an arrangement under Regulation 32C of the Financial Advisers Regulations. Where the report is distributed in Singapore to a person who is not an Accredited Investor, Expert Investor or an Institutional Investor, as defined in the Securities and Futures Act (Cap. 289) of Singapore, CMBIGMG accepts legal responsibility for the contents of the report to such persons only to the extent required by law. Singapore recipients should contact CMBIGMG at +65 6350 4400 for matters arising from, or in connection with the report.