CMB International Securities | Equity Research | Sector Update

China Express Delivery Sector

On-track ASP improvement in Sep; Expect further increase on the back of policy support

Major express delivery companies released Sep operating figures. Once again, major "Tongda" operators saw improving ASP trend. Given the government's intervention to halt the cut-throat price war to ensure high quality industry development, we continue to expect further increase in ASP, which will serve as share price catalyst. We prefer ZTO (2057 HK / ZTO US, BUY), YTO (600233 CH, NR) and Yunda (002120 CH, NR).


- Parcel shipment volume in Sep. For the industry as a whole, parcel shipment volume grew 17% YoY to 9.5bn units in Sep. SF (002352 CH, HOLD) delivered 22% YoY growth, which continued to outpace the industry average and the major players. Yunda reported only 11% growth in Sep, the lowest growth among key players.
- YTO reported increase in ASP for the second month. For the industry as a whole, the parcel ASP in Sep dropped 4% YoY but increased 4% MoM. YTO reported 5%/7% increase in ASP YoY / MoM, representing an increase for two consecutive months. Yunda saw only 1% decrease in ASP MoM. SF, on the other hand, reported 5% YoY decrease in ASP but 10% increase MoM. On MoM basis, all the key players reported increase in ASP in Sep.
- Market share change in Sep. Yunda remained the highest in terms of market share (17.2%) in Sep among the major players (excluding ZTO due to the lack of monthly figures). SF/YTO reported 0.38ppt/0.34ppt YoY increase in market share to 9.4%/15.4%.
- Policies to drive further ASP increase. With the support of Shanghai Municipal Postal Administration, major express delivery operators started price hike in early Oct in response to the rising operating cost. Besides, Zhejiang provincial people's congress approved the regulation regarding the express delivery industry development in late Sep (link). According to the regulation, express delivery operators, without justified reasons, are not allowed to offer service below cost level. The regulation will come into effect starting 1 Mar 2022. Zhejiang accounted for 21%/ 12% shipment volume / revenue of the nation's total in 9M21. We see potential for other provinces to follow, which will help further improve the ASP.

Operating figures for the major express delivery players

eperating ligaree let t	ie majei	expi e			ayere
	Industry	YTO	STO	Yunda	SF
Parcel shipment volume (mn units)					
Sep-20	8,092	1,217	860	1,463	728
Aug-21	8,992	1,380	914	1,525	868
Sep-21	9,450	1,453	1,000	1,628	886
Change (YoY)	17%	19%	16%	11%	22%
Change (MoM)	5%	5%	9%	7%	2%
ASP (RMB /unit)					
Sep-20	10.19	2.18	2.18	2.15	18.47
Aug-21	9.34	2.13	1.95	2.05	15.98
Sep-21	9.75	2.28	2.11	2.14	17.60
Change (YoY)	-4%	5%	-3%	-1%	-5%
Change (MoM)	4%	7%	8%	4%	10%
Market share					
Sep-20	-	15.0%	10.6%	18.1%	9.0%
Aug-21	-	15.3%	10.2%	17.0%	9.7%
Sep-21	-	15.4%	10.6%	17.2%	9.4%
Change in ppt (YoY)	-	0.34	-0.05	-0.85	0.38
Change in ppt (MoM)	-	0.03	0.42	0.27	-0.28

Note: ZTO does not disclose monthly figures

Source: The State Post Bureau, Company data, CMBIS





MARKET PERFORM (Maintain)

China Logistics

Wayne Fung, CFA (852) 3900 0826 waynefung@cmbi.com.hk

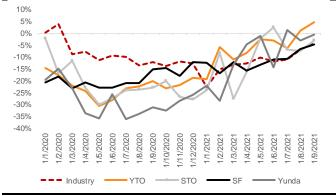
Related reports:

- 1. China Express Delivery Easing ASP pressure in Aug to drive sector rebound – 20 Sep 2021
- China Express Delilvery Divergence in strategy among major players continued in Jun – 20 Jul 2021
- China Express Delivery Divergence in operating figures among major playesr in May – 21 Jun 2021
- SF Holding (002352 CH, HOLD) -Spin-off of intra-city instant delivery business to unlock value – 31 May 2021
- 5. ZTO (2057 HK, ZTO US, BUY) Solid 1Q21 volume with resilient ASP – 21 May 2021
- SF Holding (002352 CH, HOLD)

 Further earnings downside risk;
 Wait for a better entry point 12
 Apr 2021
- China Express Delivery Sector Bloody battle to end soon; War for market share to continue; BUY winners in the respective playing fields – 14 Oct 2020

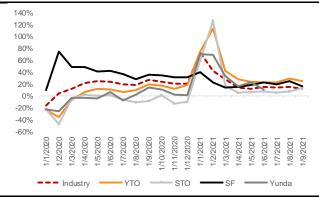


Figure 1: Express delivery parcel ASP change (YoY)

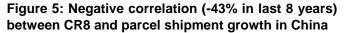


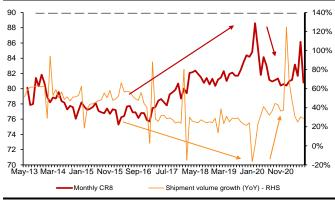
Source: State Post Bureau, Company data, CMBIS





Source: State Post Bureau, Company data, Wind, CMBIS







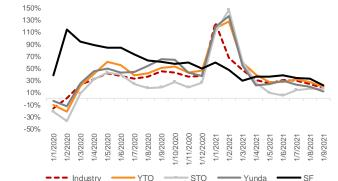
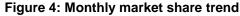
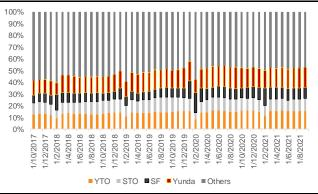


Figure 2: Parcel shipment volume growth (YoY)

Source: State Post Bureau, Company data, CMBIS





Source: State Post Bureau, Company data, CMBIS

Figure 6: China diesel price

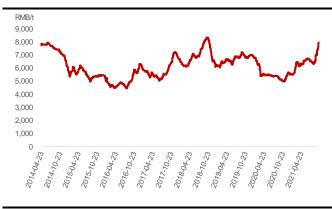






Figure 7: Peers comparison

Ticker (Company	Rating	Price	TP	Upside/ (downside)	Market cap	PE(x)		PB (x)		EV/EBITDA (x)	
			(local currencv)	(local currency)		(US\$ m)	FY21E	FY22E	FY21E	FY22E	FY21E	FY22
China express delivery												
ZTO US Equity	ZTO EXPRESS -ADR	BUY	31.05	39.50	27%	25,682	35.5	26.9	3.2	2.9	18.5	13.9
2057 HK Equity	ZTO EXPRESS	BUY	241.20	306.00	27%	25,682	35.5	26.9	3.2	2.9	18.5	13.9
002352 CH Equity	S F HOLDING CO-A	HOLD	65.10	77.00	18%	45,874	64.1	48.5	5.2	4.8	27.4	21.8
600233 CH Equity	YTO EXPRESS -A	-	13.98	-	-	6,832	27.9	23.3	2.4	2.2	12.9	10.6
002468 CH Equity	STO EXPRESS CO-A	-	7.95	-	-	1,882	n/a	118.7	1.4	1.4	24.5	10.9
002120 CH Equity	YUNDA HOLDING -A	-	19.25	-	-	8,642	38.7	31.6	3.6	3.3	14.5	11.4
	Average (excluding STO)						40.4	31.4	3.5	3.2	18.4	14.3
China logistics (others)												
603056 CH Equity	DEPPON LOGISTIC-A	-	11.17	-	-	1,774	23.4	16.3	2.1	1.9	9.0	6.7
600787 CH Equity	CMST DEVELOPM-A	-	5.74	-	-	1,953	6.8	6.4	0.9	0.8	n/a	n/
603128 CH Equity	CTS INTERNATIO-A	-	13.18	-	-	2,669	19.7	16.1	3.3	2.9	12.9	10.6
603565 CH Equity	SHANGHAI ZHONG-A	-	30.55	-	-	4,530	13.0	13.8	3.8	3.2	7.1	7.5
002930 CH Equity	GUANGDONG GREAT RIVER-A	-	21.13	-	-	1,460	30.6	23.7	4.3	3.9	15.4	12.4
600057 CH Equity	XIAMEN XIANGYU-A	-	7.60	-	-	2,536	8.6	7.5	1.1	1.0	11.1	9.4
	Average						17.0	14.0	2.6	2.3	11.1	9.3
Overseas (Integrated logistics)												
FDX US Equity	FEDEX CORP	-	227.98	-	-	60,563	11.6	10.3	2.3	1.9	8.3	7.6
UPS US Equity	UNITED PARCEL-B	-	193.39	-	-	168,451	17.3	16.4	14.3	9.8	12.3	11.7
DPW GR Equity	DEUTSCHE POST-RG	-	53.82			78,250	13.8	13.6	4.0	3.6	7.1	7.0
9064 JP Equity	YAMATO HOLDINGS	-	2,810.0	-	-	9,965	18.6	16.7	1.7	1.6	6.4	5.7
9143 JP Equity	SG HOLDINGS	-	3,070.0	-	-	17,943	24.0	23.3	4.3	3.8	13.7	13.1
6178 JP Equity	JAPAN POST	-	905.1	-	-	31,124	8.7	8.9	0.2	0.2	n/a	n/
	Average						15.7	14.9	4.5	3.5	9.5	9.0

Source: Bloomberg, Company data, CMBIS estimates



Disclosures & Disclaimers

Analyst Certification

The research analyst who is primary responsible for the content of this research report, in whole or in part, certifies that with respect to the securities or issuer that the analyst covered in this report: (1) all of the views expressed accurately reflect his or her personal views about the subject securities or issuer; and (2) no part of his or her compensation was, is, or will be, directly or indirectly, related to the specific views expressed by that analyst in this report.

Besides, the analyst confirms that neither the analyst nor his/her associates (as defined in the code of conduct issued by The Hong Kong Securities and Futures Commission) (1) have dealt in or traded in the stock(s) covered in this research report within 30 calendar days prior to the date of issue of this report; (2) will deal in or trade in the stock(s) covered in this research report 3 business days after the date of issue of this report; (3) serve as an officer of any of the Hong Kong listed companies covered in this report; and (4) have any financial interests in the Hong Kong listed companies covered in this report; and (4) have any financial interests in the Hong Kong listed companies covered in this report.

CMBIS Ratings BUY HOLD SELL NOT RATED	: Stock with potential return of over 15% over next 12 months : Stock with potential return of +15% to -10% over next 12 months : Stock with potential loss of over 10% over next 12 months : Stock is not rated by CMBIS
OUTPERFORM	: Industry expected to outperform the relevant broad market benchmark over next 12 months
MARKET-PERFORM	: Industry expected to perform in-line with the relevant broad market benchmark over next 12 months
UNDERPERFORM	: Industry expected to underperform the relevant broad market benchmark over next 12 months

CMB International Securities Limited

Address: 45/F, Champion Tower, 3 Garden Road, Hong Kong, Tel: (852) 3900 0888 Fax: (852) 3900 0800
CMB International Securities Limited ("CMBIS") is a wholly owned subsidiary of CMB International Capital Corporation Limited (a wholly owned subsidiary
of China Merchants Bank)

Important Disclosures

There are risks involved in transacting in any securities. The information contained in this report may not be suitable for the purposes of all investors. CMBIS does not provide individually tailored investment advice. This report has been prepared without regard to the individual investment objectives, financial position or special requirements. Past performance has no indication of future performance, and actual events may differ materially from that which is contained in the report. The value of, and returns from, any investments are uncertain and are not guaranteed and may fluctuate as a result of their dependence on the performance of underlying assets or other variable market factors. CMBIS recommends that investors should independently evaluate particular investments and strategies, and encourages investors to consult with a professional financial advisor in order to make their own investment decisions.

This report or any information contained herein, have been prepared by the CMBIS, solely for the purpose of supplying information to the clients of CMBIS or its affiliate(s) to whom it is distributed. This report is not and should not be construed as an offer or solicitation to buy or sell any security or any interest in securities or enter into any transaction. Neither CMBIS nor any of its affiliates, shareholders, agents, consultants, directors, officers or employees shall be liable for any loss, damage or expense whatsoever, whether direct or consequential, incurred in relying on the information contained in this report. Anyone making use of the information contained in this report does so entirely at their own risk.

The information and contents contained in this report are based on the analyses and interpretations of information believed to be publicly available and reliable. CMBIS has exerted every effort in its capacity to ensure, but not to guarantee, their accuracy, completeness, timeliness or correctness. CMBIS provides the information, advices and forecasts on an "AS IS" basis. The information and contents are subject to change without notice. CMBIS may issue other publications having information and/ or conclusions different from this report. These publications reflect different assumption, point-of-view and analytical methods when compiling. CMBIS may make investment decisions or take proprietary positions that are inconsistent with the recommendations or views in this report.

CMBIS may have a position, make markets or act as principal or engage in transactions in securities of companies referred to in this report for itself and/or on behalf of its clients from time to time. Investors should assume that CMBIS does or seeks to have investment banking or other business relationships with the companies in this report. As a result, recipients should be aware that CMBIS may have a conflict of interest that could affect the objectivity of this report and CMBIS will not assume any responsibility in respect thereof. This report is for the use of intended recipients only and this publication, may not be reproduced, reprinted, sold, redistributed or published in whole or in part for any purpose without prior written consent of CMBIS. Additional information on recommended securities is available upon request.

For recipients of this document in the United Kingdom

This report has been provided only to persons (I)falling within Article 19(5) of the Financial Services and Markets Act 2000 (Financial Promotion) Order 2005 (as amended from time to time)("The Order") or (II) are persons falling within Article 49(2) (a) to (d) ("High Net Worth Companies, Unincorporated Associations, etc.,) of the Order, and may not be provided to any other person without the prior written consent of CMBIS.

For recipients of this document in the United States

CMBIS is not a registered broker-dealer in the United States. As a result, CMBIS is not subject to U.S. rules regarding the preparation of research reports and the independence of research analysts. The research analyst who is primary responsible for the content of this research report is not registered or qualified as a research analyst with the Financial Industry Regulatory Authority ("FINRA"). The analyst is not subject to applicable restrictions under FINRA Rules intended to ensure that the analyst is not affected by potential conflicts of interest that could bear upon the reliability of the research report. This report is intended for distribution in the United States solely to "major US institutional investors", as defined in Rule 15a-6 under the US, Securities Exchange Act of 1934, as amended, and may not be furnished to any other person in the United States. Each major US institutional investor that receives a copy of this report by its acceptance hereof represents and agrees that it shall not distribute or provide this report to any other person. Any U.S. registered broker-dealer.

For recipients of this document in Singapore

This report is distributed in Singapore by CMBI (Singapore) Pte. Limited (CMBISG) (Company Regn. No. 201731928D), an Exempt Financial Adviser as defined in the Financial Advisers Act (Cap. 110) of Singapore and regulated by the Monetary Authority of Singapore. CMBISG may distribute reports produced by its respective foreign entities, affiliates or other foreign research houses pursuant to an arrangement under Regulation 32C of the Financial Advisers Regulations. Where the report is distributed in Singapore to a person who is not an Accredited Investor, Expert Investor or an Institutional Investor, as defined in the Securities and Futures Act (Cap. 289) of Singapore, CMBISG accepts legal responsibility for the contents of the report to such persons only to the extent required by law. Singapore recipients should contact CMBISG at +65 6350 4400 for matters arising from, or in connection with the report.