CMB International Global Markets | Equity Research | Sector Update

China Property Sector

Three reasons to drive the rally

In line with our <u>leading indicator (GAIN)</u>, property sales are recovering much faster than market expectation with both primary/secondary sales reached yearly high last week. Also policy made a big breakthrough to re-introduce housing vouchers to boost shanty town redevelopment (Nanjiing/Zhengzhou/Xuchang) and we believe this would be even more efficient to help digest inventory and accelerate primary sales. Investment-wise, as we argue, now is the <u>sweet spot</u> to buy as sales are recovering while policy will continue to enhance amid weak REI. Therefore, we remain strong buy on the sector and our top picks are COLI/CIFI/CR Land. For PM sector, we think it may benefit from both property sales recovery (GFA growth) and consumption (Community VAS). So PM sector could see more upside and our preference is Ever Sunshine/Jinke PM/CGS (beta). **Key risk: debt default.**

- Policy enhancement shanty town redevelopment re-emerged in Zhengzhou/Nanjing/Xuchang: Zhengzhou and Xuchang (Henan province) announced to give house-purchase coupon for relocated households to buy units in the city. This coupon is only valid for new projects, which could indirectly help clear inventory for developers. Nanjing's Lishui district is also following a similar approach. This is the new policy breakthrough to boost primary sales and digest inventory. We think this would be much more effective than previous policy relaxation amid the challenging macro.
- Both primary and secondary sales recorded year-high weekly sales: Based on our high-frequency data, secondary sales of eight major tier 1-2 cities in the week of 12-19 Jun recorded a yearly high volume and also positive YoY growth for the first time. Primary sales in 30 major cities also saw a similar trend and increased 9% YoY last week. By looking at the figure 2 and 3, we can see clear sales recovery, faster than market expectation but in line with our LEADING INDICATOR (GAIN). Benefiting from improving macro and breakthrough in policy relaxation, we expect sales to further recover and maintain 10% sales value YoY increase in 2H22E.
- PM sector: M&A is back to boost valuation. Last Friday, Jinmao Services announced to acquire Beijing capital's PM unit for RMB450mn (100% stake) which is equivalent to 14x 2021E PE. Also China Merchants Service acquired Xinzhong PM's 67% stakes for RMB536mn and this deal looks relatively expensive at 20x 2021 PE even though Xinzhong PM is a subsidiary of Bank of China. The recent two transactions have not accelerated the industry consolidation, but also indicated a valuation bottom for the whole industry which is trading at 13x 2021 PE only (7x only for those with troubled parentco).
- Key risk: coming debt payment: Jun/July 2022 is another debt repayment peak with USD10.6bn, vs. USD8bn in Aug/Sep and US\$8bn in Apr/May. Names that face potential pressure are Powerlong (US\$200mn due in 25 July), Central China (US\$500mn in Aug), Agile (US\$600mn in Aug) and KWG (US\$900mn in Sep). With sales recovery unlikely to be fast enough solving all the debt issues, we think these names will face some volatility in the next few months.



OUTPERFORM (Maintain)

China Property Sector

Jeffrey Zeng (852) 3916 3727 jeffreyzeng@cmbi.com.hk

Xiao Xiao (852) 3761 8952 xiaoxiao@cmbi.com.hk

Miao Zhang (852) 3761 8910 zhangmiao@cmbi.com.hk



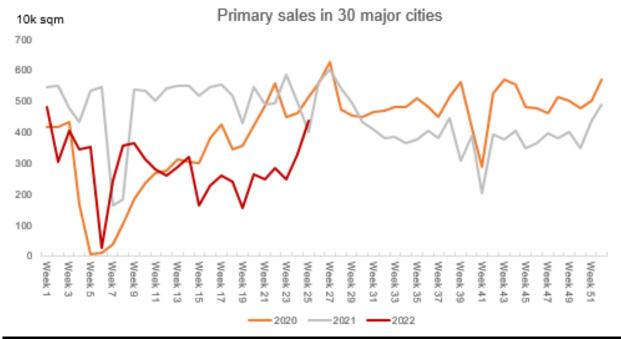


Figure 1: Shanty town redevelopment re-emerged

Shanty Town Redevelopment using "Housing Vouchers"						
Lishui	Housing Vouchers	Monetary compensation will be issued in the form of "housing vouchers" and can be used for resettlement in Lishui District				
	Housing Supermart Concept	Housing Supermart will help allocate resettlement housing transactions				
	Residential Puchase Subsidy	Granting 0.8% purchase subsidy from June 2022-June 2023				
	Reduce Mortgage Rates	Promote the municipal policy on lowest mortgage rate city-wide				
Zhengzhou	Housing Vouchers	Housing Vouchers will be given for resettlement and is not counted in the family's purchase limit				
	Transition Fee	Housing voucher resettlement policy will grant 3 months transition fees, payable in cash				
	Residential Puchase Subsidy	Housing subsidy of 8% included in the face value of housing voucher				
Xuchang	Housing Vouchers	Housing voucher for resettlement redeemable within 1 year				

Source: CMBIGM

Figure 2: Primary sales reached yearly high



Source: Wind, CMBIGM



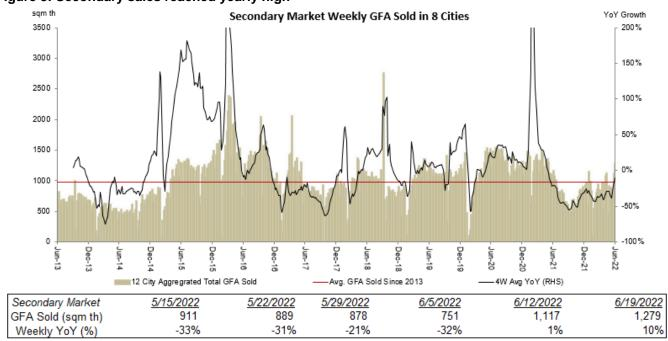
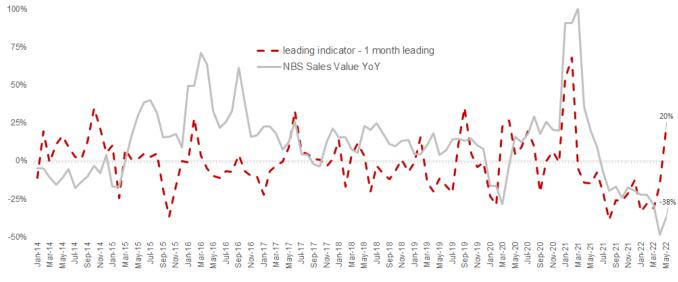


Figure 3: Secondary sales reached yearly high

Source: Wind, CMBIGM

Figure 4: Leading indicator GAIN - a strong sales recovery in June



Source: Wind, CMBIGM



Figure 5: Quick view of national property data in 5M22

	May-22	YoY MoM	Apr-22	YoY	5M22	YoY	2021	YoY
Property GFA sold (mn sqm)	110	-31.8% 25.1%	88	-38.7%	507	-23.6%	1,794	1.9%
Property sales (RMB bn)	1,055	-37.7% 30.1%	811	-46.8%	4,834	-31.5%	18,193	4.8%
New starts (mn sqm)	119	-41.8% 19.6%	99	-44.0%	516	-30.6%	1,989	-11.4%
GFA under construction (mn sqm)	8,315	-1.0% 1.6%	8,186	0.0%	8,315	-1.0%	9,754	5.2%
GFA completion (mn sqm)	33	-31.3% 6.5%	31	-13.4%	234	-15.3%	1,014	11.2%
Property investment (RMB bn)	1,298	-7.8% 14.0%	1,138	-10.1%	5,213	-4.0%	14,760	4.4%
Domestic loans of developers (RMB bn)	121	-34.0% -7.6%	131	-28.2%	805	-26.0%	2,330	-12.7%

Source: NBS, CMBIGM

Figure 6: Property sector comps

Company	Ticker	Last price (LC)	Mkt Cap (LC mn)	TP	P/E			PB	Dividend Yield	
				(LC)	20A	21A	22E	21A	21A	22E
Vanke - H	2202 HK	16.94	238,477	33.92	4.3	3.8	3.7	0.7	8%	7%
COLI	688 HK	21.75	238,051	30.49	5.4	5.2	4.6	0.5	6%	6%
Country Garden	2007 HK	4.31	99,770	13.36	2.7	2.0	1.8	0.7	12%	10%
CR Land	1109 HK	33.00	235,321	44.79	7.9	7.4	6.8	0.9	5%	5%
Longfor	960 HK	31.90	193,880	52.59	9.4	6.4	6.1	1.5	6%	7%
Shimao	813 HK	4.42	16,786	44.94	1.2	1.0	0.9	NA	NA	29%
Agile	3383 HK	2.79	10,929	13.89	1.1	1.1	1.0	0.2	NA	24%
KWG	1813 HK	2.05	6,526	17.87	1.0	0.8	0.7	0.3	NA	37%
Times China	1233 HK	2.22	4,666	16.20	0.9	0.6	0.5	0.3	NA	28%
China SCE	1966 HK	1.03	4,349	5.60	1.1	1.0	0.8	0.3	NA	30%
Redsun	1996 HK	2.58	8,247	3.52	5.2	4.1	3.5	0.4	6%	8%
Vanke - A	000002 CH	18.15	204,051	31.36	4.6	4.1	3.9	0.7	7%	6%
Radiance	9993 HK	4.04	16,343	5.55	4.5	4.0	3.3	0.6	8%	11%
Dafa	6111 HK	0.38	309	8.32	0.9	0.5	0.4	0.9	NA	NA
Dexin	2019 HK	2.70	7,294	3.56	7.3	6.4	5.6	1.0	7%	8%
Average					3.8	3.2	2.9	0.6	7.3%	15.5%

Source: BBG, CMBIGM



Disclosures & Disclaimers

Analyst Certification

The research analyst who is primary responsible for the content of this research report, in whole or in part, certifies that with respect to the securities or issuer that the analyst covered in this report: (1) all of the views expressed accurately reflect his or her personal views about the subject securities or issuer; and (2) no part of his or her compensation was, is, or will be, directly or indirectly, related to the specific views expressed by that analyst in this report.

Besides, the analyst confirms that neither the analyst nor his/her associates (as defined in the code of conduct issued by The Hong Kong Securities and Futures Commission) (1) have dealt in or traded in the stock(s) covered in this research report within 30 calendar days prior to the date of issue of this report; (2) will deal in or trade in the stock(s) covered in this research report 3 business days after the date of issue of this report; (3) serve as an officer of any of the Hong Kong listed companies covered in this report; and (4) have any financial interests in the Hong Kong listed companies covered in this report.

CMBIGM or its affiliate(s) have investment banking relationship with the issuers covered in this report in preceding 12 months

CMBIGM Ratings	
BUY	: Stock with potential return of over 15% over next 12 months
HOLD	: Stock with potential return of +15% to -10% over next 12 months
SELL	: Stock with potential loss of over 10% over next 12 months
NOT RATED	: Stock is not rated by CMBIGM
OUTPERFORM	: Industry expected to outperform the relevant broad market benchmark over next 12 months
MARKET-PERFORM	: Industry expected to perform in-line with the relevant broad market benchmark over next 12 months
UNDERPERFORM	: Industry expected to underperform the relevant broad market benchmark over next 12 months

CMB International Global Markets Limited

Address: 45/F, Champion Tower, 3 Garden Road, Hong Kong, Tel: (852) 3900 0888 Fax: (852) 3900 0800

CMB International Securities Limited ("CMBIGM") is a wholly owned subsidiary of CMB International Capital Corporation Limited (a wholly owned subsidiary of China Merchants Bank)

Important Disclosures

There are risks involved in transacting in any securities. The information contained in this report may not be suitable for the purposes of all investors. CMBIGM does not provide individually tailored investment advice. This report has been prepared without regard to the individual investment objectives, financial position or special requirements. Past performance has no indication of future performance, and actual events may differ materially from that which is contained in the report. The value of, and returns from, any investments are uncertain and are not guaranteed and may fluctuate as a result of their dependence on the performance of underlying assets or other variable market factors. CMBIGM recommends that investors should independently evaluate particular investments and strategies, and encourages investors to consult with a professional financial advisor in order to make their own investment decisions.

This report or any information contained herein, have been prepared by the CMBIGM, solely for the purpose of supplying information to the clients of CMBIGM or its affiliate(s) to whom it is distributed. This report is not and should not be construed as an offer or solicitation to buy or sell any security or any interest in securities or enter into any transaction. Neither CMBIGM nor any of its affiliates, shareholders, agents, consultants, directors, officers or employees shall be liable for any loss, damage or expense whatsoever, whether direct or consequential, incurred in relying on the information contained in this report. Anyone making use of the information contained in this report does so entirely at their own risk.

The information and contents contained in this report are based on the analyses and interpretations of information believed to be publicly available and reliable. CMBIGM has exerted every effort in its capacity to ensure, but not to guarantee, their accuracy, completeness, timeliness or correctness. CMBIGM provides the information, advices and forecasts on an "AS IS" basis. The information and contents are subject to change without notice. CMBIGM may issue other publications having information and/ or conclusions different from this report. These publications reflect different assumption, point-of-view and analytical methods when compiling. CMBIGM may make investment decisions or take proprietary positions that are inconsistent with the recommendations or views in this report.

CMBIGM may have a position, make markets or act as principal or engage in transactions in securities of companies referred to in this report for itself and/or on behalf of its clients from time to time. Investors should assume that CMBIGM does or seeks to have investment banking or other business relationships with the companies in this report. As a result, recipients should be aware that CMBIGM may have a conflict of interest that could affect the objectivity of this report and CMBIGM will not assume any responsibility in respect thereof. This report is for the use of intended recipients only and this publication, may not be reproduced, reprinted, sold, redistributed or published in whole or in part for any purpose without prior written consent of CMBIGM. Additional information on recommended securities is available upon request.

For recipients of this document in the United Kingdom

This report has been provided only to persons (I)falling within Article 19(5) of the Financial Services and Markets Act 2000 (Financial Promotion) Order 2005 (as amended from time to time) ("The Order") or (II) are persons falling within Article 49(2) (a) to (d) ("High Net Worth Companies, Unincorporated Associations, etc.,) of the Order, and may not be provided to any other person without the prior written consent of CMBIGM.

For recipients of this document in the United States

CMBIGM is not a registered broker-dealer in the United States. As a result, CMBIGM is not subject to U.S. rules regarding the preparation of research reports and the independence of research analysts. The research analyst who is primary responsible for the content of this research report is not registered or qualified as a research analyst with the Financial Industry Regulatory Authority ("FINRA"). The analyst is not subject to applicable restrictions under FINRA Rules intended to ensure that the analysts is not affected by potential conflicts of interest that could bear upon the reliability of the research report. This report is intended for distribution in the United States solely to "major US institutional investors", as defined in Rule 15a-6 under the US, Securities Exchange Act of 1934, as amended, and may not be furnished to any other person in the United States. Each major US institutional investor that receives a copy of this report by its acceptance hereof represents and agrees that it shall not distribute or provide this report to any other person. Any U.S. recipient of this report wishing to effect any transaction to buy or sell securities based on the information provided in this report should do so only through a U.S.-registered broker-dealer.

For recipients of this document in Singapore

This report is distributed in Singapore by CMBI (Singapore) Pte. Limited (CMBISG) (Company Regn. No. 201731928D), an Exempt Financial Adviser as defined in the Financial Advisers Act (Cap. 110) of Singapore and regulated by the Monetary Authority of Singapore. CMBISG may distribute reports produced by its respective foreign entities, affiliates or other foreign research houses pursuant to an arrangement under Regulation 32C of the Financial Advisers Regulations. Where the report is distributed in Singapore to a person who is not an Accredited Investor, Expert Investor or an Institutional Investor, as defined in the Securities and Futures Act (Cap. 289) of Singapore, CMBISG accepts legal responsibility for the contents of the report to such persons only to the extent required by law. Singapore recipients should contact CMBISG at +65 6350 4400 for matters arising from, or in connection with the report.