

#### 招商银行全资附属机 A Wholly Owned Subsidiary Of China Merchants Bar

# L.K. Technology (558 HK)

# Solid results in FY21; Strong backlog to drive further growth

LK's net profit in FY21 (Mar year-end) came in at HK\$344mn, surging from HK\$3.3mn in FY20. The result is slightly better than the pre-announced earnings of >HK\$310mn released early this month. The impressive results were driven by a 46% YoY increase in revenue, 0.3ppt YoY increase in gross margin and decline in expense ratios. We expect LK to deliver >30% revenue growth in FY22E, as we understand that the backlog already covered the capacity for this year. We believe LK remains the key beneficiary of the replacement of welding with high pressure pressing in the production of new energy vehicles.

- Key highlights in FY21 results. Stripping out the other income which includes mainly the one-off items, the recurring net profit would be HK\$285mn which we think is still impressive. Revenue grew 46% YoY to HK\$4bn while gross margin expanded 0.3ppt YoY to 27.7%, the highest level over the past 10 years. Driven by operating leverage, the administrative expense ratio reduced to 8.6% in FY21 from 12.1% in FY20. L.K. proposed a final dividend of HK\$0.03. This, together with the interim dividend of HK\$0.03, represents a payout ratio of 21% for the full year.
- Key segments performance in FY21. Die-casting machine revenue (67% of total) increased by 42% YoY to HK\$2.7bn, driven by both the automobile and 5G infrastructure demand. Plastic injection moulding machine revenue (31% of total) surged 65% YoY to HK\$1.25bn, driven by medical care, packaging and small home appliances. CNC machining centre revenue grew 19% YoY to HK\$118mn with segment loss slightly reduced to HK\$15mn (from HK\$18mn in FY20).
- Cash conversion and debt level. LK reported improvement in both inventory and receivable turnover, which helped reduce the cash conversion cycle to 80 days by end-Mar 20 compared with 153 days a year ago. Net debt to equity by end-Mar 21 was 21%. Given the completion share placement in Apr, we estimate LK has already turned to net cash position.
- Company background. Founded in 1979, LK is a leading player in the manufacturing of die-casting machines. The Company also produces plastic injection molding machines and CNC machining centers. LK has six production plants in Mainland China, one in Taiwan and one in Italy (IDRA, acquired by LK in 2008).

# **Earnings Summary**

Larinings Summary					
(YE 31 Mar)	FY19A	FY20A	FY21A	FY22E	FY23E
Revenue (HK\$ mn)	3,604	2,746	4,021	5,369	7,000
YoY growth (%)	-3.3	-23.8	46.4	33.5	30.4
Net income (HK\$ mn)	191	3	344	487	693
EPS (HK\$)	0.160	0.003	0.288	0.409	0.582
YoY growth (%)	-26.3	-98.3	10384.0	41.8	42.1
Consensus EPS (HK\$)	NA	NA	NA	0.300	0.510
P/E (x)	102.7	5974.5	57.0	40.2	28.3
P/B (x)	9.1	9.9	8.0	6.0	5.1
Yield (%)	0.3	0.0	0.4	0.5	0.8
ROE (%)	8.7	0.2	15.5	16.5	18.6
Net gearing (%)	49.8	48.9	20.8	Net cash	Net cash

Source: Company data, CMBIS estimates, Bloomberg

# **NOT RATED**

Current Price

HK\$16.44

### **China Capital Goods**

# Wayne Fung, CFA (852) 3900 0826 waynefung@cmbi.com.hk

#### Stock Data

Mkt Cap (HK\$ mn)	20,571
Avg 3 mths t/o (HK\$ mn)	56
52w High/Low (HK\$)	16.98/0.36
Total Issued Shares (mn)	1,251
Source: Bloomberg	

#### **Shareholding Structure**

	•
Liu's family	62.2%
CloudAlpha Capital	10.9%
Others	26.9%

# Source: HKEx

#### **Share Performance**

	Absolute	Relative		
1-mth	38.2%	38.8%		
3-mth	71.3%	67.4%		
6-mth	1126.9%	1024.2%		

Source: Bloomberg

# 12-mth Price Performance



Source: Bloomberg

Auditor: PricewaterhouseCoopers

# Related reports:

L.K. Technology (558 HK, NR) – Beneficiary of new energy vehicles capex growth – 4 Feb 2021

Please cast your valuable vote for CMBIS research team in the 2021 Asiamoney Brokers Poll:

https://euromoney.com/brokers



Figure 1: LK's revenue and segment results breakdown

	FY18	FY19	FY20	FY21
Revenue (HK\$ mn)				
Die-casting machine	2,618	2,602	1,909	2,700
Plastic injection moulding	1,079	949	756	1,246
CNC machining centre	142	103	99	118
Total (before inter-segment elimination)	3,839	3,653	2,765	4,064
Inter-segment eliminations	(110)	(49)	(19)	(43)
Total revenue	3,729	3,604	2,746	4,021
Growth (YoY)				
Die-casting machine	11.1%	-0.6%	-26.6%	41.5%
Plastic injection moulding	27.1%	-12.1%	-20.3%	64.7%
CNC machining centre	4.9%	-27.6%	-3.1%	19.0%
Total (before inter-segment elimination)	14.9%	-4.8%	-24.3%	47.0%
Inter-segment eliminations	-4.0%	-55.7%	-61.9%	130.7%
Total revenue	15.6%	-3.3%	-23.8%	46.4%

Source: Company data, CMBIS

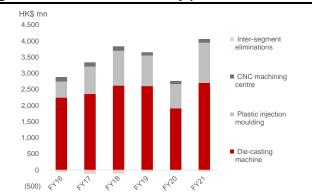
Figure 2: LK's revenue and segment results breakdown

YE Mar 31 (HK\$ mn)	FY18	FY19	FY20	FY21	Change (YoY)
Revenue					
Die-casting machine	2,618	2,602	1,909	2,700	41.5%
Plastic injection moulding	1,079	949	756	1,246	64.7%
CNC machining centre	142	103	99	118	19.0%
Total (before inter-segment elimination)	3,839	3,653	2,765	4,064	47.0%
Inter-segment eliminations	(110)	(49)	(19)	(43)	130.7%
Total revenue	3,729	3,604	2,746	4,021	46.4%
Cost of sales	(2,723)	(2,715)	(2,028)	(2,906)	43.3%
Gross profit	1,005	890	7 18	1,115	55.2%
Other income	66	65	70	75	7.5%
Other gains and losses	97	79	(11)	59	n/a
S&D expenses	(350)	(339)	(291)	(366)	26.0%
Administrative expenses	(413)	(353)	(334)	(344)	3.3%
Other expenses	(12)	(12)	(22)	(23)	8.8%
EBIT	393	329	131	515	293.0%
Net finance income/(expense)	(68)	(76)	(80)	(49)	-39.2%
Finance income	5	5	5	8	45.6%
Finance expenses	(73)	(81)	(85)	(56)	-33.9%
Share of profit of JV and associates	3	0	(1)	(8)	751.3%
Pretax profit	327	254	50	458	813.8%
Income tax	(86)	(63)	(47)	(114)	144.0%
After tax profit	241	191	3	344	10384.0%
MI	1	0	0	0	n/a
Net profit	242	191	3	344	10384.0%
Core net profit	144	111	14	285	1869.6%
D&A	135	139	138	134	-2.8%
EBITDA	528	468	269	649	141.3%

Source: Company data, CMBIS

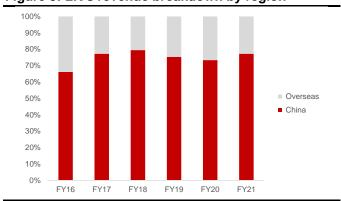


Figure 3: LK's revenue trend by product



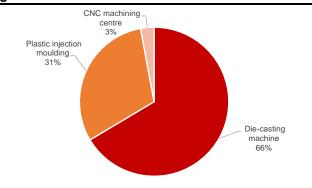
Source: Company data, CMBIS

Figure 5: LK's revenue breakdown by region



Source: Company data, CMBIS

Figure 4: LK's revenue breakdown in FY21



Source: Company data, CMBIS

Figure 6: LK's gross margin trend



Source: Company data, CMBIS



# **Disclosures & Disclaimers**

# **Analyst Certification**

The research analyst who is primary responsible for the content of this research report, in whole or in part, certifies that with respect to the securities or issuer that the analyst covered in this report: (1) all of the views expressed accurately reflect his or her personal views about the subject securities or issuer; and (2) no part of his or her compensation was, is, or will be, directly or indirectly, related to the specific views expressed by that analyst in this report.

Besides, the analyst confirms that neither the analyst nor his/her associates (as defined in the code of conduct issued by The Hong Kong Securities and Futures Commission) (1) have dealt in or traded in the stock(s) covered in this research report within 30 calendar days prior to the date of issue of this report; (2) will deal in or trade in the stock(s) covered in this research report 3 business days after the date of issue of this report; (3) serve as an officer of any of the Hong Kong listed companies covered in this report; and (4) have any financial interests in the Hong Kong listed companies covered in this report.

# **CMBIS** Ratings

BUY : Stock with potential return of over 15% over next 12 months
HOLD : Stock with potential return of +15% to -10% over next 12 months
SELL : Stock with potential loss of over 10% over next 12 months

NOT RATED : Stock is not rated by CMBIS

OUTPERFORM : Industry expected to outperform the relevant broad market benchmark over next 12 months

MARKET-PERFORM : Industry expected to perform in-line with the relevant broad market benchmark over next 12 months

UNDERPERFORM : Industry expected to underperform the relevant broad market benchmark over next 12 months

# CMB International Securities Limited

Address: 45/F, Champion Tower, 3 Garden Road, Hong Kong, Tel: (852) 3900 0888 Fax: (852) 3900 0800

CMB International Securities Limited ("CMBIS") is a wholly owned subsidiary of CMB International Capital Corporation Limited (a wholly owned subsidiary of China Merchants Bank)

# **Important Disclosures**

There are risks involved in transacting in any securities. The information contained in this report may not be suitable for the purposes of all investors. CMBIS does not provide individually tailored investment advice. This report has been prepared without regard to the individual investment objectives, financial position or special requirements. Past performance has no indication of future performance, and actual events may differ materially from that which is contained in the report. The value of, and returns from, any investments are uncertain and are not guaranteed and may fluctuate as a result of their dependence on the performance of underlying assets or other variable market factors. CMBIS recommends that investors should independently evaluate particular investments and strategies, and encourages investors to consult with a professional financial advisor in order to make their own investment decisions.

This report or any information contained herein, have been prepared by the CMBIS, solely for the purpose of supplying information to the clients of CMBIS or its affiliate(s) to whom it is distributed. This report is not and should not be construed as an offer or solicitation to buy or sell any security or any interest in securities or enter into any transaction. Neither CMBIS nor any of its affiliates, shareholders, agents, consultants, directors, officers or employees shall be liable for any loss, damage or expense whatsoever, whether direct or consequential, incurred in relying on the information contained in this report. Anyone making use of the information contained in this report does so entirely at their own risk.

The information and contents contained in this report are based on the analyses and interpretations of information believed to be publicly available and reliable. CMBIS has exerted every effort in its capacity to ensure, but not to guarantee, their accuracy, completeness, timeliness or correctness. CMBIS provides the information, advices and forecasts on an "AS IS" basis. The information and contents are subject to change without notice. CMBIS may issue other publications having information and/ or conclusions different from this report. These publications reflect different assumption, point-of-view and analytical methods when compiling. CMBIS may make investment decisions or take proprietary positions that are inconsistent with the recommendations or views in this report.

CMBIS may have a position, make markets or act as principal or engage in transactions in securities of companies referred to in this report for itself and/or on behalf of its clients from time to time. Investors should assume that CMBIS does or seeks to have investment banking or other business relationships with the companies in this report. As a result, recipients should be aware that CMBIS may have a conflict of interest that could affect the objectivity of this report and CMBIS will not assume any responsibility in respect thereof. This report is for the use of intended recipients only and this publication, may not be reproduced, reprinted, sold, redistributed or published in whole or in part for any purpose without prior written consent of CMBIS.

Additional information on recommended securities is available upon request.

# For recipients of this document in the United Kingdom

This report has been provided only to persons (I)falling within Article 19(5) of the Financial Services and Markets Act 2000 (Financial Promotion) Order 2005 (as amended from time to time) ("The Order") or (II) are persons falling within Article 49(2) (a) to (d) ("High Net Worth Companies, Unincorporated Associations, etc.,) of the Order, and may not be provided to any other person without the prior written consent of CMBIS.

## For recipients of this document in the United States

CMBIS is not a registered broker-dealer in the United States. As a result, CMBIS is not subject to U.S. rules regarding the preparation of research reports and the independence of research analysts. The research analyst who is primary responsible for the content of this research report is not registered or qualified as a research analyst with the Financial Industry Regulatory Authority ("FINRA"). The analyst is not subject to applicable restrictions under FINRA Rules intended to ensure that the analyst is not affected by potential conflicts of interest that could bear upon the reliability of the research report. This report is intended for distribution in the United States solely to "major US institutional investors", as defined in Rule 15a-6 under the US, Securities Exchange Act of 1934, as amended, and may not be furnished to any other person in the United States. Each major US institutional investor that receives a copy of this report by its acceptance hereof represents and agrees that it shall not distribute or provide this report to any other person. Any U.S. recipient of this report wishing to effect any transaction to buy or sell securities based on the information provided in this report should do so only through a U.S.-registered broker-dealer.

### For recipients of this document in Singapore

This report is distributed in Singapore by CMBI (Singapore) Pte. Limited (CMBISG) (Company Regn. No. 201731928D), an Exempt Financial Adviser as defined in the Financial Advisers Act (Cap. 110) of Singapore and regulated by the Monetary Authority of Singapore. CMBISG may distribute reports produced by its respective foreign entities, affiliates or other foreign research houses pursuant to an arrangement under Regulation 32C of the Financial Advisers Regulations. Where the report is distributed in Singapore to a person who is not an Accredited Investor, Expert Investor or an Institutional Investor, as defined in the Securities and Futures Act (Cap. 289) of Singapore, CMBISG accepts legal responsibility for the contents of the report to such persons only to the extent required by law. Singapore recipients should contact CMBISG at +65 6350 4400 for matters arising from, or in connection with the report.