CMB International Global Markets | Equity Research | Market Strategy



China / HK Market Weekly

Internet & Consumer stocks led gains

Last week (30 May-3 Jun), US equities retreated by about 1% after stronger-thanexpected job gains stoked fears of higher interest rates. China / HK markets gained as China's Manufacturing PMIs in May rebounded. Sentiments in HK market have been improving as volatility index declined for three straight weeks. Looking ahead to this week, Friday's CPI data of China and the US will be the focus, which could show a continued trend that inflation has peaked in the US, but moderately increased in China. In the short term, we continue to see potential of moderate upward rerating in Internet, Consumer Discretionary & reopeningrelated stocks.

- Market recap: The HSI / CSI 300 gained 1.9% / 2.2% last week, as China's Manufacturing PMIs in May rebounded and China's government continued to vow to support the economy. By sector, Internet & Consumer Discretionary led gains, while Energy & Property declined.
- Fund flows: Global equity fund flows to EM rebounded as US dollar retreated and EM stock valuation became attractive. Equity fund flows to China also improved with an improvement of sentiment towards Chinese market. US equity funds continued to see withdrawals.
- Stock Connect flows: Weekly Northbound net inflows increased to fourmonth high (Fig. 14). Southbound net inflows remained relatively stable. By sector, Southbound funds flew into Healthcare, Consumer Discretionary, IT, and Automobiles & components, and out of Financials & Energy. Northbound funds flew into Food, Beverage & Tobacco, Capital Goods, Materials and Energy and out of Consumer Durables & Apparel, Semiconductors & Semiconductor Production and Real Estate.
- **US interest rates:** UST yields moved upwards across major maturities. Yields of 3-m / 2-yr / 10-yr increased by 10 / 17 / 18 bps respectively, and as such the yield curve slightly steepened. Implied Fed funds rate in Dec 2022 rebounded by 17 bps to 2.82%, boosted by strong job data (Fig. 12).
- Sentiments improved further. "Fear Index" VHSI dropped for three weeks in a row to 27.6 (Fig. 23). Short sell % on HK mainboard (5-day average) slightly rebounded by 0.2 ppt to 17.0%, near the lowest in the past three months (Fig. 24). Short sell % dropped notably in Financials, Consumer, Healthcare & Utilities, and rose in Materials.
- Earnings: FY22E EPS consensus of the HSI / HSTECH / CSI 300 were revised down by 0.3% / 2.0% / 0.7% last week (Fig. 40-42). In HK, Healthcare, IT & Industrials got earnings cut, despite some better-than-feared Q1 results by Internet giants, while Commodities & Consumer enjoyed upward revisions. (Fig. 43).
- Sector views: In the short term, we continue to see potential of moderate upward rerating in Internet & Consumer Discretionary stocks as earnings downgrade in Internet sector may be nearing the end after Q1 results, and easing lockdown measures in Shanghai & Beijing and nationwide fiscal support are helping consumer sentiment.

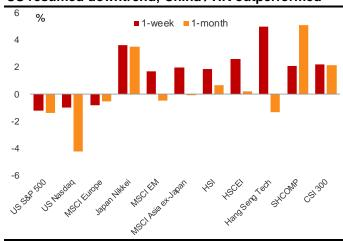
Daniel So, CFA (852) 3900 0857 danielso@cmbi.com.hk

Bingnan YE, Ph.D (852) 3761 8967 yebingnan@cmbi.com.hk



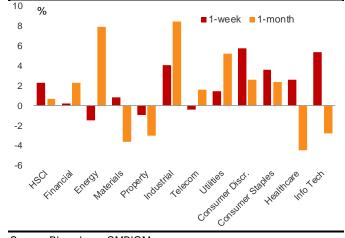
Market Recap

Figure 1: Weekly global markets returns: US resumed downtrend; China / HK outperformed



Source: Bloomberg, CMBIGM

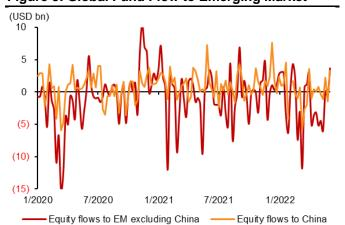
Figure 3: Hang Seng Composite Index sectors: IT & Consumer led gains; Energy & Property down



Source: Bloomberg, CMBIGM

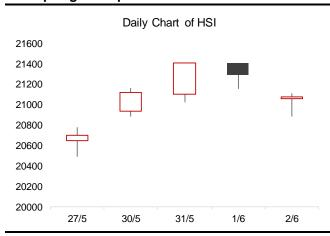
Fund Flows

Figure 5: Global Fund Flow to Emerging Market



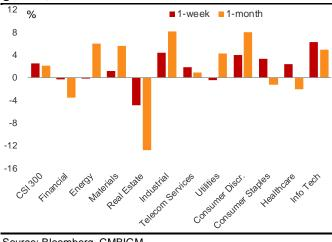
Source: IIF, CMBIGM

Figure 2: HSI gained on rebound in China PMI and more pro-growth policies



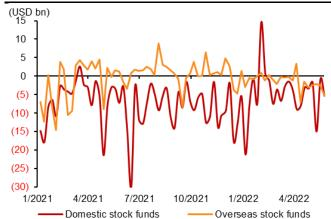
Source: Bloomberg, CMBIGM

Figure 4: CSI 300 Index sectors: IT & Consumer gained; Real Estate declined



Source: Bloomberg, CMBIGM

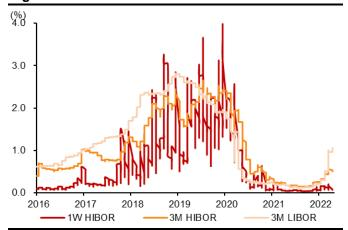
Figure 6: US Long-term Mutual Fund Flow



Source: Wind, CMBIGM

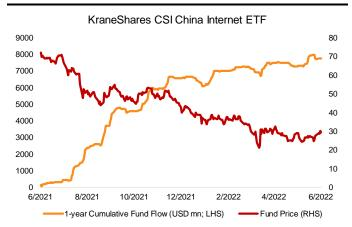


Figure 7: USD & HKD Interest Rates



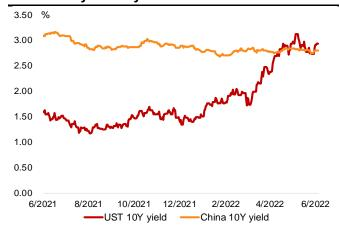
Source: Wind, CMBIGM

Figure 9: KWEB, the largest China Internet ETF, recorded mild inflows last week



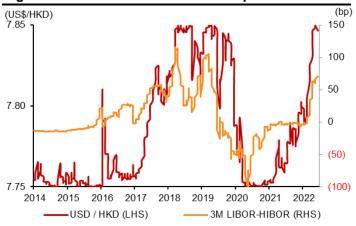
Source: Bloomberg, CMBIGM

Figure 11: US-China 10-year yield spread rebounded as China's yield stayed flat



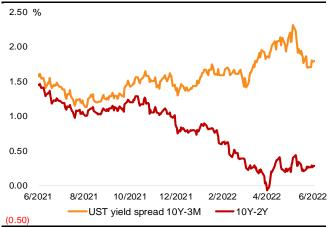
Source: Bloomberg, CMBIGM

Figure 8: USD/HKD Rates & Interest Spreads



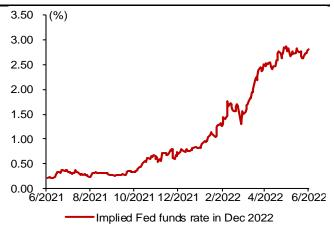
Source: Wind, CMBIGM

Figure 10: UST yield curve slightly steepened as yields rebounded across major maturities



Source: Bloomberg, CMBIGM

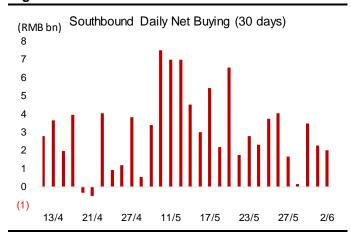
Figure 12: Implied Fed funds rate in Dec 2022 rebounded 2.82%





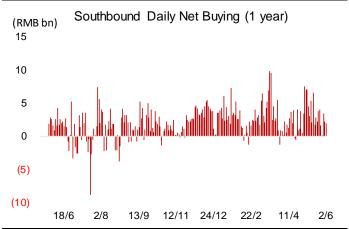
SH/SZ-HK Stock Connect

Figure 13: Southbound had rather stable inflows



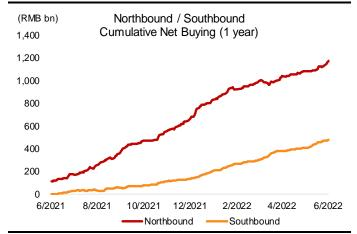
Source: Bloomberg, CMBIGM

Figure 15: Southbound net buying moderated vs. Q1



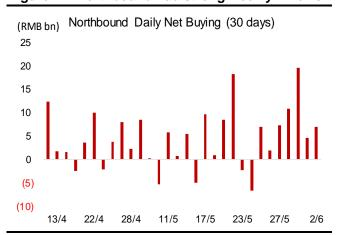
Source: Bloomberg, CMBIGM

Figure 17: Southbound inflows speeded up since early 2022, while Northbound inflows slowed down



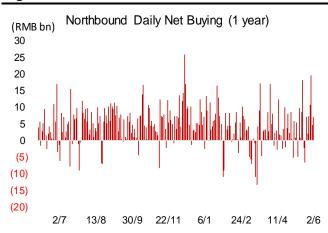
Source: Bloomberg, CMBIGM

Figure 14: Northbound had strong weekly inflows



Source: Bloomberg, CMBIGM

Figure 16: Northbound flows somewhat stabilised



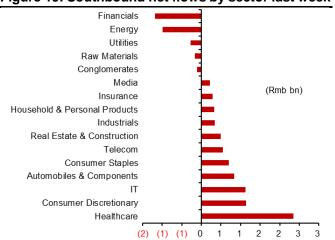
Source: Bloomberg, CMBIGM

Figure 18: AH premium widened by 0.7 ppt last week



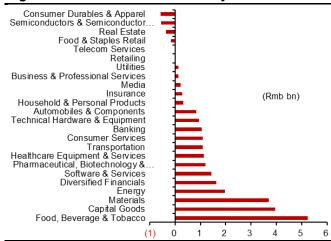


Figure 19: Southbound net flows by sector last week



Source: Wind, CMBIGM

Figure 20: Northbound net flows by sector last week



Source: Wind, CMBIGM

Figure 21: Southbound weekly Top 10 active stocks

(HKD mn, cumulative)		Turnover	Net Buying
Meituan	3690 HK	10,053	-226
Tencent	700 HK	9,880	-1,369
Kuaishou	1024 HK	5,276	2,611
Great Wall Motor	2333 HK	1,968	540
Xiaomi	1810 HK	615	-266
CNBM	3323 HK	310	21
CNOOC	883 HK	4,000	447
Anhui Conch Cement	914 HK	240	218
SMIC	981 HK	678	-115
China Construction Bank	939 HK	1,164	-243

Source: Wind, CMBIGM

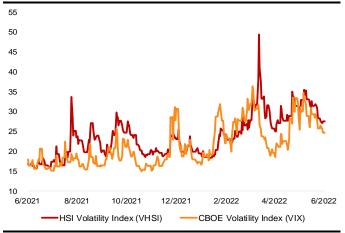
Figure 22: Northbound (SH) Top 10 active stocks

(RMB mn, cumulative)		Turnover	Net Buying
Kweichow Moutai	600519 CH	7,539	1,320
LONGi Green Energy	601012 CH	4,367	301
Tongwei	600438 CH	1,478	140
Will Semiconductor	603501 CH	1,607	-137
Inner Mongolia Yili	600887 CH	2,152	101
China Yangtze Power	600900 CH	1,629	-338
WuXi AppTec	603259 CH	2,346	151
CTG Duty Free	601888 CH	3,096	999
Anhui Conch Cement	600585 CH	501	-402
YTO Express Group	600233 CH	491	194

Source: Wind, CMBIGM

Sentiments

Figure 23: "Fear Index" VHSI decreased for three weeks in a row



Source: Bloomberg, CMBIGM

Figure 24: Short sell % on HK mainboard stayed at relatively low level 17%





Figure 25: Short sell % in HK - Financials



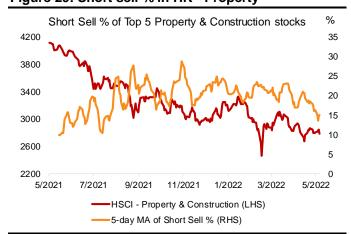
Source: Bloomberg, CMBIGM

Figure 27: Short sell % in HK - Consumer Discretion.



Source: Bloomberg, CMBIGM

Figure 29: Short sell % in HK - Property



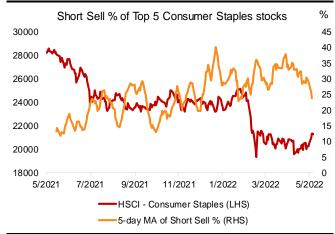
Source: Bloomberg, CMBIGM

Figure 26: Short sell % in HK - Info Tech



Source: Bloomberg, CMBIGM

Figure 28: Short sell % in HK - Consumer Staples



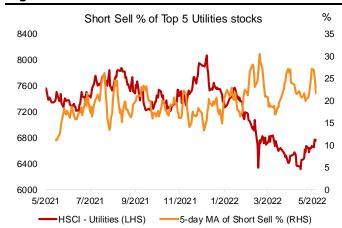
Source: Bloomberg, CMBIGM

Figure 30: Short sell % in HK - Healthcare



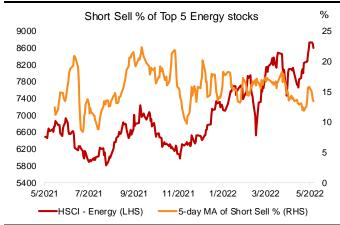


Figure 31: Short sell % in HK - Utilities



Source: Bloomberg, CMBIGM

Figure 33: Short sell % in HK - Energy



Source: Bloomberg, CMBIGM

Figure 35: Short sell % in HK - Materials



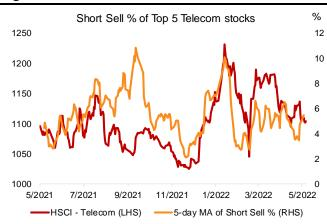
Source: Bloomberg, CMBIGM

Figure 32: Short sell % in HK - Industrials



Source: Bloomberg, CMBIGM

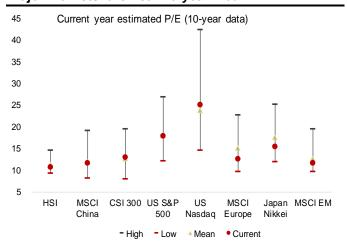
Figure 34: Short sell % in HK - Telecom





Earnings & Valuations

Figure 36: HSI' P/E close to low end, while other Figure 37: HSI' forward P/E major markets' are near 10-year mean



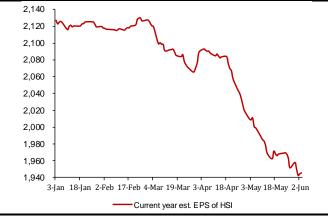
Source: Bloomberg, CMBIGM

Figure 38: CSI 300's P/E slightly above 10-yr mean



Source: Bloomberg, CMBIGM

Figure 40: EPS estimates of HSI were still in downtrend, revised down by 0.3% last week

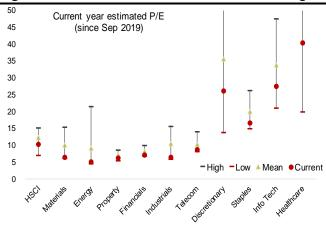


Source: Bloomberg, CMBIGM



Source: Bloomberg, CMBIGM

Figure 39: Most HSCI sectors' P/E are near troughs



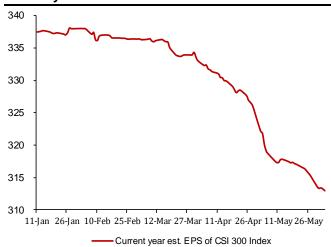
Source: Bloomberg, CMBIGM

Figure 41: EPS estimates of HSTECH Index were revised down by 2.0% last week



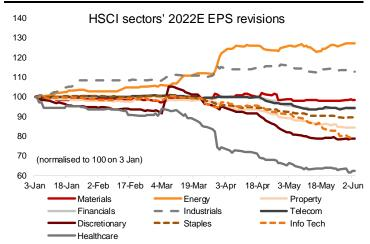


Figure 42: EPS estimates of A-shares were revised down by 0.7% last week



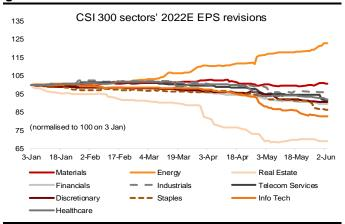
Source: Bloomberg, CMBIGM

Figure 43: HK earnings revision: Commodities & Consumer up, Healthcare IT & Industrials down



Source: Bloomberg, CMBIGM

Figure 44: A-shares earnings revision: Real Estate got slashed





Disclosures & Disclaimers

Analyst Certification

The research analyst who is primary responsible for the content of this research report, in whole or in part, certifies that with respect to the securities or issuer that the analyst covered in this report: (1) all of the views expressed accurately reflect his or her personal views about the subject securities or issuer; and (2) no part of his or her compensation was, is, or will be, directly or indirectly, related to the specific views expressed by that analyst in this report.

Besides, the analyst confirms that neither the analyst nor his/her associates (as defined in the code of conduct issued by The Hong Kong Securities and Futures Commission) (1) have dealt in or traded in the stock(s) covered in this research report within 30 calendar days prior to the date of issue of this report; (2) will deal in or trade in the stock(s) covered in this research report 3 business days after the date of issue of this report; (3) serve as an officer of any of the Hong Kong listed companies covered in this report; and (4) have any financial interests in the Hong Kong listed companies covered in this report.

CMBIGM or its affiliate(s) have investment banking relationship with the issuers covered in this report in preceding 12 months.

CMBIGM Ratings

BUY : Stock with potential return of over 15% over next 12 months
HOLD : Stock with potential return of +15% to -10% over next 12 months
SELL : Stock with potential loss of over 10% over next 12 months

NOT RATED : Stock is not rated by CMBIGM

OUTPERFORM : Industry expected to outperform the relevant broad market benchmark over next 12 months

MARKET-PERFORM : Industry expected to perform in-line with the relevant broad market benchmark over next 12 months

UNDERPERFORM : Industry expected to underperform the relevant broad market benchmark over next 12 months

CMB International Global Markets Limited

Address: 45/F, Champion Tower, 3 Garden Road, Hong Kong, Tel: (852) 3900 0888 Fax: (852) 3900 0800

CMB International Global Markets Limited ("CMBIGM") is a wholly owned subsidiary of CMB International Capital Corporation Limited (a wholly owned subsidiary of China Merchants Bank)

Important Disclosures

There are risks involved in transacting in any securities. The information contained in this report may not be suitable for the purposes of all investors. CMBIGM does not provide individually tailored investment advice. This report has been prepared without regard to the individual investment objectives, financial position or special requirements. Past performance has no indication of future performance, and actual events may differ materially from that which is contained in the report. The value of, and returns from, any investments are uncertain and are not guaranteed and may fluctuate as a result of their dependence on the performance of underlying assets or other variable market factors. CMBIGM recommends that investors should independently evaluate particular investments and strategies, and encourages investors to consult with a professional financial advisor in order to make their own investment decisions.

This report or any information contained herein, have been prepared by the CMBIGM, solely for the purpose of supplying information to the clients of CMBIGM or its affiliate(s) to whom it is distributed. This report is not and should not be construed as an offer or solicitation to buy or sell any security or any interest in securities or enter into any transaction. Neither CMBIGM nor any of its affiliates, shareholders, agents, consultants, directors, officers or employees shall be liable for any loss, damage or expense whatsoever, whether direct or consequential, incurred in relying on the information contained in this report. Anyone making use of the information contained in this report does so entirely at their own risk.

The information and contents contained in this report are based on the analyses and interpretations of information believed to be publicly available and reliable. CMBIGM has exerted every effort in its capacity to ensure, but not to guarantee, their accuracy, completeness, timeliness or correctness. CMBIGM provides the information, advices and forecasts on an "AS IS" basis. The information and contents are subject to change without notice. CMBIGM may issue other publications having information and/ or conclusions different from this report. These publications reflect different assumption, point-of-view and analytical methods when compiling. CMBIGM may make investment decisions or take proprietary positions that are inconsistent with the recommendations or views in this report.

CMBIGM may have a position, make markets or act as principal or engage in transactions in securities of companies referred to in this report for itself and/or on behalf of its clients from time to time. Investors should assume that CMBIGM does or seeks to have investment banking or other business relationships with the companies in this report. As a result, recipients should be aware that CMBIGM may have a conflict of interest that could affect the objectivity of this report and CMBIGM will not assume any responsibility in respect thereof. This report is for the use of intended recipients only and this publication, may not be reproduced, reprinted, sold, redistributed or published in whole or in part for any purpose without prior written consent of CMBIGM.

Additional information on recommended securities is available upon request.

For recipients of this document in the United Kingdom

This report has been provided only to persons (I)falling within Article 19(5) of the Financial Services and Markets Act 2000 (Financial Promotion) Order 2005 (as amended from time to time) ("The Order") or (II) are persons falling within Article 49(2) (a) to (d) ("High Net Worth Companies, Unincorporated Associations, etc..,) of the Order, and may not be provided to any other person without the prior written consent of CMBIGM.

For recipients of this document in the United States

CMBIGM is not a registered broker-dealer in the United States. As a result, CMBIGM is not subject to U.S. rules regarding the preparation of research reports and the independence of research analysts. The research analyst who is primary responsible for the content of this research report is not registered or qualified as a research analyst with the Financial Industry Regulatory Authority ("FINRA"). The analyst is not subject to applicable restrictions under FINRA Rules intended to ensure that the analyst is not affected by potential conflicts of interest that could bear upon the reliability of the research report. This report is intended for distribution in the United States solely to "major US institutional investors", as defined in Rule 15a-6 under the US, Securities Exchange Act of 1934, as amended, and may not be furnished to any other person in the United States. Each major US institutional investor that receives a copy of this report by its acceptance hereof represents and agrees that it shall not distribute or provide this report to any other person. Any U.S. recipient of this report wishing to effect any transaction to buy or sell securities based on the information provided in this report should do so only through a U.S.-registered broker-dealer.

For recipients of this document in Singapore

This report is distributed in Singapore by CMBI (Singapore) Pte. Limited (CMBISG) (Company Regn. No. 201731928D), an Exempt Financial Adviser as defined in the Financial Advisers Act (Cap. 110) of Singapore and regulated by the Monetary Authority of Singapore. CMBISG may distribute reports produced by its respective foreign entities, affiliates or other foreign research houses pursuant to an arrangement under Regulation 32C of the Financial Advisers Regulations. Where the report is distributed in Singapore to a person who is not an Accredited Investor, Expert Investor or an Institutional Investor, as defined in the Securities and Futures Act (Cap. 289) of Singapore, CMBISG accepts legal responsibility for the contents of the report to such persons only to the extent required by law. Singapore recipients should contact CMBISG at +65 6350 4400 for matters arising from, or in connection with the report.